

Wide FOV, Clear Image, and User-Friendly CBCT



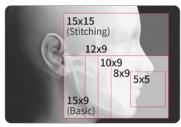
- Simple, Accurate and Affordable digital X-Ray Imaging system tailored for enhanced practice and patient care
- Built on advanced technology and ergonomic design, the T2 offers impeccable image quality with intuitive implant planning and consultation



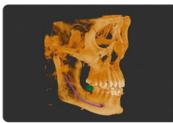
Multiple FOV for a Wide Range of Applications

The T2 shows all important anatomical structures of the skull in great detail. The cutting-edge technology of the T2 helps highlight and diagnose relevant areas.

- Available FOV: 5x5, 8x9, 10x9, 12x9, 15x9 (Standard) & 15x15 (Stitching)
- Advanced stitching technology for seamless single image facial analysis
- 5x5 FOV allows for precise imaging of the targeted region



Multi FOV



FOV 15x15 (Stitching) Orthodontics | Facial Analysis



FOV 12x9 Implant | Impacted Tooth Analysis



FOV 15x9 Full Arch | Sinus Analysis

High Resolution Voxel Size to Provide Clear Images



15X9 (0.2mm Voxel)



T2 5X5 (0.08mm Voxel)

• High Resolution Voxel Size for Enhanced Image quality

Simplified TMJ Imaging

• TMJ images are now even easier to manage as there is no need to change the chin rest



10x9 TMJ (Right) Orthodontics | Facial Analysis



10x9 TMJ (Left) Orthodontics | Facial Analysis



Right. TMJ Large FOV (10x9) TMJ imaging



Left. TMJ Large FOV (10x9) TMJ imaging

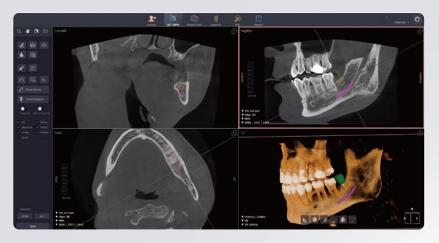


1,550mm

Top View Note: Availability may vary by state (USA). Consult your local Sales Rep. for more info.

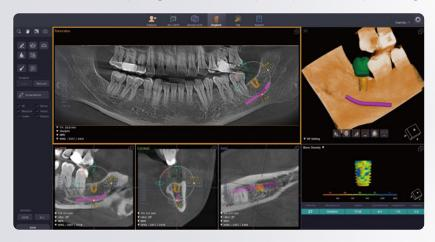
Implant Consultation

- MPR View allows for a wide range of intuitive patient consultation, from initial diagnosis to implant simulation
- 3D rendering of implants and crowns provide easy communication with patients



Implant Planning

- Accurate implant planning is possible through easy implant positioning and manipulation in any view
- Bone density diagnosis from visualized bone density guide utilizes color mapping to aid with implant placement planning



1,550mm 2,300mm 2,260mm 1,550mm 2,260mm Side View 2,300mm ,550mm **Top View** Note: Availability may vary by state (USA). Consult your local Sales Rep. for more info.

Installation Size

Panoramic



Cephalometric



Copyright © 2024 Hiossen Inc. All rights reserved. 270 Sylvan Avenue. Suite 1130, Englewood Cliffs, NJ 07632 888.678.0001 | www.hiossen.com PF24T2SLTR1.1



